

Jakarta International School

Grade 3

Domain		Mathematical Literacy					R	eading	1		Writi	ng Tas	k A	Writing Task B			
		n³	mean⁴	S.D. ⁵	significance ⁶	n	mean	S.D.	significance	n	mean	S.D.	significance	n	mean	S.D.	significance
All	This school ¹	156	350	(75)		156	325	(78)		156	396	(58)		156	411	(49)	
,	All other schools	5651	307	(91)	Υ	5617	265	(98)	Υ	5636	378	(61)	Y	5606	409	(59)	N
	Other like schools 2	990	311	(89)	Υ	986	286	(87)	Υ	993	383	(59)	Υ	983	414	(55)	N
Males	This school	78	359	(82)		76	318	(83)		78	383	(59)		76	398	(52)	
	All other schools	2944	317	(95)	Υ	2930	255	(98)	Υ	2935	369	(61)	Y	2916	402	(58)	N
	Other like schools	508	324	(92)	Υ	504	276	(87)	Υ	509	374	(57)	N	503	405	(52)	N
Females	This school	78	342	(66)		80	331	(74)		78	408	(54)		80	422	(44)	
	All other schools	2707	297	(85)	Υ	2687	275	(96)	Υ	2701	388	(60)	Υ	2690	417	(58)	N
	Other like schools	482	297	(82)	Υ	482	297	(86)	Υ	484	393	(58)	Υ	480	422	(56)	N
English	This school	71	356	(78)	: :	73	343	(66)		71	393	(66)		73	414	(52)	
speaking	All other schools	1867	323	(88)	Υ	1865	311	(85)	Υ	1868	395	(59)	N	1866	427	(55)	N
background	Other like schools	467	317	(83)	Υ	466	305	(80)	Υ	470	391	(58)	N	465	419	(53)	N
Non-English	This school	84	345	(71)		82	308	(85)		84	397	(51)		82	408	(48)	
speaking background	All other schools	3710	300	(92)	Υ	3678	241	(96)	Υ	3694	369	(61)	Y	3666	401	(58)	N
	Other like schools	523	306	(93)	Υ	520	269	(90)	Y	523	377	(58)	Y	518	409	(55)	N

- 1. Group 3: between 41% and 55% of students in the school from an English speaking background.
- 2. "Other like schools" are those with a similar ratio of English speaking background students to non-English speaking background students.
- 3. n = Number of students
- 4. Means are expressed as ISA scale scores.
- 5. S.D. = standard deviation (expressed in ISA scale score points)
- 6. significance is calculated with a t-test.



Jakarta International School

Grade 4

Domain		Mathematical Literacy					Reading				Writi	ng Tas	k A	Writing Task B			
		n³	mean⁴	S.D. ⁵	significance ⁶	n	mean	S.D.	significance	n	mean	S.D.	significance	n	mean	S.D.	significance
All	This school ¹	160	417	(90)		160	366	(69)		161	447	(46)		160	460	(59)	
<i>7</i>	All other schools	4133	373	(100)	Υ	4114	317	(94)	Υ	4125	412	(63)	Y	4112	445	(62)	Υ
	Other like schools 2	614	383	(94)	Υ	614	344	(87)	Υ	612	427	(59)	Υ	611	449	(57)	Υ
Males	This school	81	428	(93)		80	358	(76)		81	434	(47)		79	454	(53)	
I	All other schools	2135	382	(102)	Υ	2131	307	(93)	Y	2129	403	(63)	Y	2129	438	(62)	Υ
	Other like schools	307	396	(95)	Υ	309	332	(80)	Υ	305	416	(55)	Y	308	438	(55)	Υ
Females	This school	79	405	(85)	: :	80	374	(61)		80	460	(40)		81	467	(64)	
	All other schools	1998	364	(97)	Υ	1983	329	(94)	Υ	1996	423	(61)	Υ	1983	453	(60)	Υ
	Other like schools	307	371	(91)	Υ	305	356	(92)	Υ	307	438	(60)	Y	303	461	(57)	N
English	This school	81	423	(79)		80	376	(59)		82	450	(46)		81	470	(59)	
speaking	All other schools	1239	385	(96)	Υ	1237	356	(88)	Υ	1239	430	(62)	Υ	1237	457	(59)	N
background	Other like schools	274	386	(94)	Υ	275	364	(89)	N	275	432	(60)	Υ	275	456	(57)	N
Non-English	This school	79	410	(99)		80	356	(77)		79	443	(45)		79	451	(59)	
speaking background	All other schools	2886	368	(102)	Υ	2870	301	(92)	Y	2878	405	(62)	Y	2868	439	(62)	N
	Other like schools	340	382	(93)	Υ	339	327	(83)	Y	337	423	(57)	Y	336	444	(57)	N

- 1. Group 3: between 41% and 55% of students in the school from an English speaking background.
- 2. "Other like schools" are those with a similar ratio of English speaking background students to non-English speaking background students.
- 3. n = Number of students
- 4. Means are expressed as ISA scale scores.
- 5. S.D. = standard deviation (expressed in ISA scale score points)
- 6. significance is calculated with a t-test.



Jakarta International School

Grade 5

Domain		Mathematical Literacy				Reading					Writi	ng Tas	k A	Writing Task B			
		n³	mean⁴	S.D. ⁵	significance ⁶	n	mean	S.D.	significance	n	mean	S.D.	significance	n	mean	S.D.	significance
All	This school ¹	170	475	(90)		171	413	(77)		170	500	(52)		171	503	(52)	
,	All other schools	5695	431	(97)	Υ	5694	360	(93)	Υ	5682	460	(66)	Υ	5684	487	(64)	Υ
	Other like schools 2	1063	441	(94)	Υ	1064	376	(84)	Υ	1062	473	(62)	Υ	1064	494	(59)	Υ
Males	This school	83	488	(84)		84	402	(78)		83	496	(53)		84	491	(51)	
	All other schools	2878	442	(98)	Υ	2879	349	(93)	Υ	2870	450	(67)	Υ	2875	477	(66)	Υ
	Other like schools	538	454	(95)	Υ	536	367	(82)	Υ	538	463	(63)	Υ	537	487	(62)	N
Females	This school	87	463	(95)		87	423	(74)		87	505	(51)		87	515	(49)	
	All other schools	2817	419	(95)	Υ	2815	372	(93)	Υ	2812	471	(63)	Υ	2809	497	(61)	Υ
	Other like schools	525	428	(90)	Υ	528	386	(85)	Υ	524	483	(60)	Υ	527	501	(55)	Υ
English	This school	79	461	(92)	: :	80	424	(85)		79	492	(57)		80	506	(56)	
speaking	All other schools	2011	439	(92)	Υ	2008	394	(86)	Υ	2011	480	(62)	N	2005	502	(61)	N
background	Other like schools	521	441	(91)	N	520	391	(79)	Υ	520	479	(62)	N	519	498	(59)	N
Non-English	This school	91	488	(87)		91	403	(67)		91	508	(47)		91	501	(47)	
speaking background	All other schools	3633	427	(99)	Υ	3635	342	(92)	Υ	3620	449	(65)	Υ	3628	479	(65)	Υ
	Other like schools	542	442	(96)	Υ	544	361	(86)	Y	542	468	(63)	Υ	545	490	(58)	Υ

- 1. Group 3: between 41% and 55% of students in the school from an English speaking background.
- 2. "Other like schools" are those with a similar ratio of English speaking background students to non-English speaking background students.
- 3. n = Number of students
- 4. Means are expressed as ISA scale scores.
- 5. S.D. = standard deviation (expressed in ISA scale score points)
- 6. significance is calculated with a t-test.



Jakarta International School

Grade 6

Domain		Mathematical Literacy					R	eading	,		Writi	ng Tas	k A	Writing Task B				
		n³	mean⁴	S.D. ⁵	significance ⁶	n	mean	S.D.	significance	n	mean	S.D.	significance	n	mean	S.D.	significance	
All	This school ¹	190	513	(75)		190	455	(75)		190	514	(55)		190	539	(60)		
	All other schools	4151	471	(96)	Υ	4141	400	(98)	Υ	4140	483	(69)	Υ	4130	506	(64)	Υ	
	Other like schools 2	600	483	(96)	Υ	600	428	(90)	Υ	601	505	(63)	N	600	515	(61)	Υ	
Males	This school	112	515	(72)		113	445	(77)		112	505	(56)		113	525	(56)		
	All other schools	2189	476	(96)	Υ	2188	387	(100)	Υ	2184	470	(69)	Υ	2180	493	(64)	Υ	
	Other like schools	280	483	(97)	Υ	281	413	(92)	Υ	280	487	(65)	Υ	281	495	(61)	Υ	
Females	This school	78	511	(79)		77	469	(70)		78	526	(51)		77	558	(60)		
	All other schools	1962	465	(96)	Υ	1953	414	(94)	Υ	1956	499	(66)	Υ	1950	519	(62)	Υ	
	Other like schools	320	482	(94)	Υ	319	441	(87)	Υ	321	521	(57)	N	319	531	(56)	Υ	
English	This school	91	506	(77)		91	466	(73)		91	513	(59)		91	541	(65)		
speaking	All other schools	1257	475	(92)	Υ	1254	437	(93)	Υ	1254	506	(65)	N	1250	520	(61)	Υ	
background	Other like schools	280	481	(92)	Υ	278	452	(84)	N	282	518	(59)	N	278	522	(58)	Υ	
Non-English	This school	99	521	(73)		99	444	(76)		99	514	(51)		99	536	(55)		
speaking background	All other schools	2891	470	(98)	Υ	2884	384	(96)	Υ	2883	474	(69)	Υ	2877	499	(65)	Υ	
	Other like schools	320	484	(99)	Υ	322	406	(91)	Y	319	493	(64)	Y	322	508	(63)	Υ	

Note: Mean and standard deviation are reported only where the group number is greater than 10. Comparative data is not provided if the comparison group has less than 100 students. In general, summary statistics of this kind should be interpreted with caution. Results showing a trend should be collected for a minimum of three years before conclusions about school-level performance are drawn.

- 1. Group 3: between 41% and 55% of students in the school from an English speaking background.
- 2. "Other like schools" are those with a similar ratio of English speaking background students to non-English speaking background students.
- 3. n = Number of students
- 4. Means are expressed as ISA scale scores.
- 5. S.D. = standard deviation (expressed in ISA scale score points)
- 6. significance is calculated with a t-test.

At the school's request, 1 student who received an individual student report was not included in the school aggregates.



Jakarta International School

Grade 7

Domain	Mathematical Literacy				Reading					Writi	ng Tas	k A	Writing Task B				
		n³	mean⁴	S.D. ⁵	significance ⁶	n	mean	S.D.	significance	n	mean	S.D.	significance	n	mean	S.D.	significance
All	This school ¹	201	554	(83)		201	501	(83)		201	553	(53)		201	560	(50)	
7	All other schools	4898	520	(89)	Υ	4850	450	(96)	Υ	4864	524	(72)	Υ	4837	539	(67)	Υ
	Other like schools 2	960	538	(83)	Υ	953	471	(91)	Υ	959	539	(68)	Υ	952	551	(59)	Υ
Males	This school	107	563	(78)		108	501	(83)		107	543	(56)		108	548	(49)	
	All other schools	2523	525	(92)	Υ	2500	442	(100)	Υ	2503	511	(75)	Υ	2485	526	(71)	Υ
	Other like schools	499	542	(86)	Υ	497	464	(95)	Υ	498	526	(71)	Υ	496	538	(63)	N
Females	This school	94	544	(89)		93	501	(84)		94	564	(46)		93	573	(48)	
	All other schools	2375	514	(86)	Υ	2350	458	(90)	Υ	2361	538	(67)	Υ	2352	552	(59)	Υ
	Other like schools	461	535	(80)	N	456	480	(84)	Υ	461	554	(63)	N	456	565	(51)	N
English	This school	83	544	(86)	: : :	83	509	(89)		83	549	(56)		83	562	(52)	
speaking	All other schools	1577	530	(87)	N	1579	493	(86)	N	1576	548	(66)	N	1576	557	(63)	N
background	Other like schools	443	540	(84)	N	439	501	(86)	N	443	551	(66)	N	439	561	(59)	N
Non-English	This school	118	561	(81)		118	495	(78)		118	556	(50)		118	558	(49)	
speaking background	All other schools	3246	515	(90)	Υ	3195	428	(93)	Υ	3213	513	(73)	Υ	3185	530	(67)	Υ
	Other like schools	517	537	(82)	Υ	514	446	(86)	Y	516	529	(69)	Y	513	542	(58)	Υ

- 1. Group 3: between 41% and 55% of students in the school from an English speaking background.
- 2. "Other like schools" are those with a similar ratio of English speaking background students to non-English speaking background students.
- 3. n = Number of students
- 4. Means are expressed as ISA scale scores.
- 5. S.D. = standard deviation (expressed in ISA scale score points)
- 6. significance is calculated with a t-test.



Jakarta International School

Grade 8

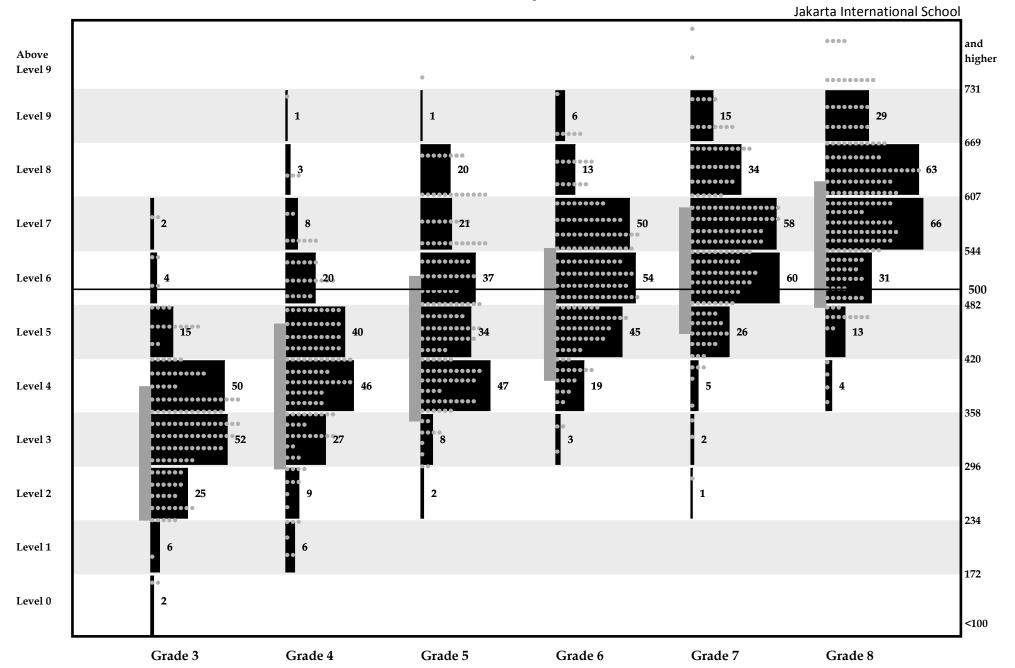
Domain		Mathematical Literacy					R	eading	1		Writi	ng Tas	k A	Writing Task B			
		n³	mean⁴	S.D. ⁵	significance ⁶	n	mean	S.D.	significance	n	mean	S.D.	significance	n	mean	S.D.	significance
All	This school ¹	206	594	(79)	: :	202	523	(79)		207	574	(56)		203	583	(60)	
	All other schools	4277	545	(85)	Υ	4259	473	(89)	Υ	4267	548	(70)	Υ	4261	564	(65)	Υ
	Other like schools 2	647	551	(88)	Υ	646	483	(88)	Υ	645	561	(64)	Υ	646	574	(64)	N
Males	This school	110	603	(79)		108	519	(79)		110	561	(58)		108	573	(61)	
	All other schools	2275	555	(87)	Υ	2260	469	(92)	Υ	2267	535	(71)	Υ	2260	553	(68)	Υ
	Other like schools	313	562	(89)	Υ	311	483	(93)	Υ	312	551	(63)	N	311	562	(72)	N
Females	This school	96	584	(79)		94	529	(78)		97	588	(50)		95	593	(57)	
	All other schools	2001	534	(82)	Υ	1998	478	(85)	Υ	1999	562	(64)	Υ	2000	577	(59)	Υ
	Other like schools	334	540	(86)	Υ	335	483	(83)	Υ	333	570	(63)	Υ	335	584	(53)	N
English	This school	79	576	(79)		77	519	(76)		79	568	(61)		77	580	(57)	
speaking	All other schools	1422	548	(82)	Υ	1416	501	(88)	N	1420	568	(65)	N	1413	577	(62)	N
background	Other like schools	286	553	(86)	Υ	286	510	(87)	N	285	574	(64)	N	285	586	(61)	N
Non-English	This school	126	606	(78)		124	526	(81)		127	578	(52)		125	586	(61)	
speaking	All other schools	2855	544	(87)	Υ	2843	460	(86)	Y	2847	538	(69)	Υ	2848	558	(66)	Υ
background	Other like schools	361	549	(90)	Υ	360	461	(82)	Y	360	550	(62)	Υ	361	564	(65)	Υ

Note: Mean and standard deviation are reported only where the group number is greater than 10. Comparative data is not provided if the comparison group has less than 100 students. In general, summary statistics of this kind should be interpreted with caution. Results showing a trend should be collected for a minimum of three years before conclusions about school-level performance are drawn.

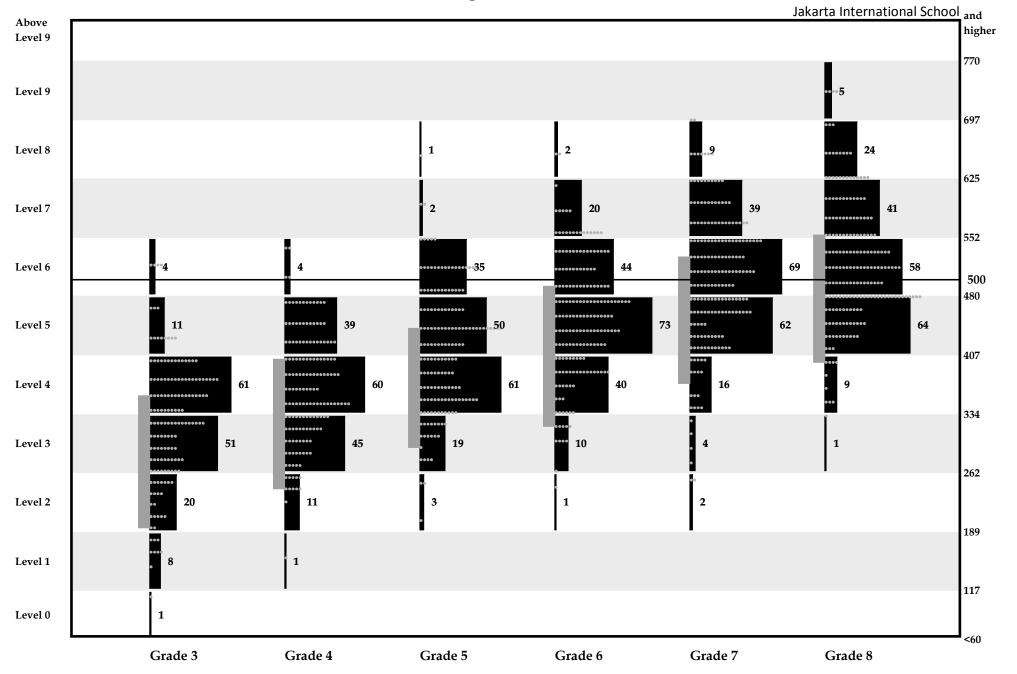
- 1. Group 3: between 41% and 55% of students in the school from an English speaking background.
- 2. "Other like schools" are those with a similar ratio of English speaking background students to non-English speaking background students.
- 3. n = Number of students
- 4. Means are expressed as ISA scale scores.
- 5. S.D. = standard deviation (expressed in ISA scale score points)
- 6. significance is calculated with a t-test.

At the school's request, 1 student who received an individual student report was not included in the school aggregates.

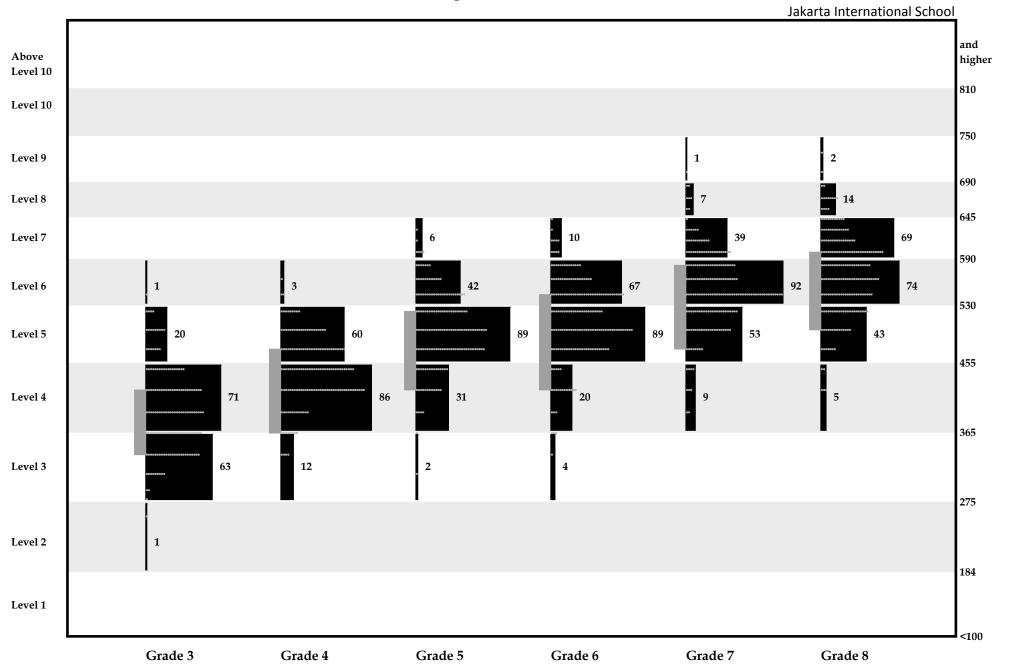
Mathematical Literacy



Reading



Writing A



Writing B

