Grade: Fifth Grade Year: 2018-2019

School Overview



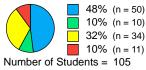
Acadience Reading K-6

Beginning of Year

Middle of Year

End of Year

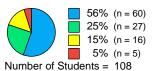
Reading Composite Score



Average = 390
Standard Deviation = 107.7
Score Range = 33 to 711


51% (n = 54) 26% (n = 27) 18% (n = 19) 5% (n = 5) Number of Students = 105


Average = 430.4 Standard Deviation = 95.2 Score Range = 47 to 707




Average = 495.1 Standard Deviation = 110.4 Score Range = 40 to 748

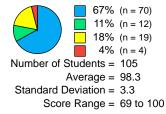
ORF Words Correct










ORF Accuracy










Retell









Maze Adjusted Score







Status	Score Level
	Above Benchmark At Benchmark Below Benchmark Well Below Benchmark

Likely Need For Support

Likely to Need Core Support

Likely to Need Core Support

Likely to Need Strategic Support

Likely to Need Intensive Support