School Overview



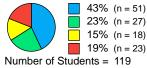
Acadience Reading K-6

Beginning of Year

Middle of Year

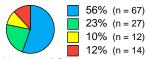
End of Year

Reading Composite Score



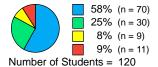
Average = 325.1

Standard Deviation = 122.8 Score Range = 3 to 590



Number of Students = 120 Average = 391.1

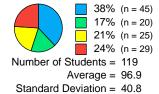
Standard Deviation = 120.5 Score Range = 38 to 620



Average = 457.8Standard Deviation = 121.7


Score Range = 18 to 730

ORF Words Correct





Score Range = 3 to 214


47% (n = 56) 25% (n = 30) 16% (n = 19) 13% (n = 15) Number of Students = 120 Average = 122.5 Standard Deviation = 44.5 Score Range = 8 to 252




ORF Accuracy










Retell

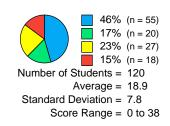


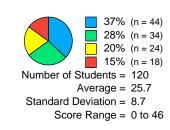




Maze Adjusted Score







Status	Score Level
	Above Benchmark At Benchmark Below Benchmark Well Below Benchmark

Likely Need For Support Likely to Need Core Support Likely to Need Core Support Likely to Need Strategic Support Likely to Need Intensive Support