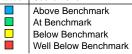
School: Grade: Year:	Adairsville Elementary Second Grade 2019-2020	School Overview	C acadience™ data management Acadience Reading K-6
	Beginning of Year	Middle of Year	End of Year
Reading C	Composite Score		
Nu	46% (n = 54) 32% (n = 38) 7% (n = 8) 15% (n = 17) mber of Students = 117 Average = 188.7 andard Deviation = 80.1 Score Range = 5 to 340	Average = 224.6 Score Range = 13 to 444	0% (n = 0) $0% (n = 0)$ $0% (n = 0)$ $0% (n = 0)$ Number of Students = 0 Average = Standard Deviation = Score Range =
NWF Corr	ect Letter Sounds		
	46% (n = 54) 15% (n = 18) 22% (n = 26) 16% (n = 19) mber of Students = 117 Average = 74.8 andard Deviation = 39.5 Score Range = 14 to 143		
NWF Who	le Words Read		
	50% (n = 59) 21% (n = 24) 20% (n = 23) 9% (n = 11) mber of Students = 117 Average = 23.8 andard Deviation = 14.7 Score Range = 1 to 50		
ORF Word	Is Correct		
	→ 39% (n = 46) 17% (n = 20) 21% (n = 25) 22% (n = 26) mber of Students = 117 Average = 59 andard Deviation = 30.4 Score Range = 1 to 135	39% (n = 45) 16% (n = 18) 20% (n = 23) 26% (n = 30) Number of Students = 116 Average = 77.9 Standard Deviation = 35.5 Score Range = 7 to 192	0% (n = 0) 0% (n = 0) 0% (n = 0) 0% (n = 0) 0% (n = 0) Number of Students = 0 Average = Standard Deviation = Score Range =
ORF Accu	racy		
	53% (n = 62) 21% (n = 24) 15% (n = 17) 12% (n = 14) mber of Students = 117 Average = 90.9 randard Deviation = 13.1 Score Range = 20 to 100	42% (n = 49) 27% (n = 31) 16% (n = 18) 16% (n = 18) 16% (n = 18) 16% (n = 18) 16% cm = 18) 16% c	0% (n = 0) $0% (n = 0)$ $0% (n = 0)$ $0% (n = 0)$ $0% (n = 0)$ Number of Students = 0 Average = Standard Deviation = Score Range =
Status Sc	ore Level	Likely Need For Support	
Ab	ove Benchmark	Likely to Need Core Support	



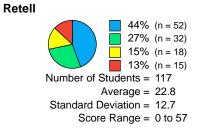
Likely to Need Core Support Likely to Need Core Support Likely to Need Core Support Likely to Need Strategic Support Likely to Need Intensive Support


School Overview


Beginning of Year

Middle of Year









Status | Score Level

Above Benchmark At Benchmark Below Benchmark Well Below Benchmark

Likely Need For Support Likely to Need Core Support Likely to Need Core Support Likely to Need Strategic Support Likely to Need Intensive Support